

MV-CA017-10GM/GC

1.7 MP 1.1" CMOS GigE Area Scan Camera









Introduction

MV-CA017-10GM/GC camera adopts Sony® IMX432 sensor to provide high-quality image. It uses GigE interface to transmit non-compressed images in real time, and its max. frame rate can reach 68.5 fps in full resolution.

Key Feature

- Supports auto or manual adjustment for gain, exposure time, LUT, Gamma correction, white balance, etc.
- Supports 2D noise reduction function.
- Supports high sensitivity mode and high full well mode.
- Adopts GigE interface and max. transmission distance of 100 meters without relay.
- Compatible with GigE Vision V2.0 Protocol, GenlCam
 Standard, and third-party software based on the protocol and standard.

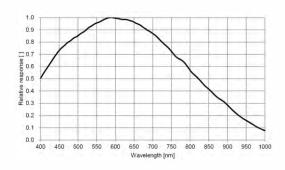
Available Model

Mono camera: MV-CA017-10GMColor camera: MV-CA017-10GC

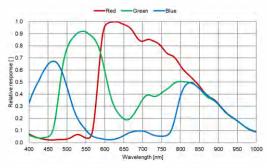
Applicable Industry

Photovoltaic testing, image measuring, PCB manufacturing, etc.

Sensor Quantum Efficiency

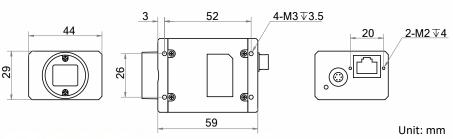


MV-CA017-10GM



MV-CA017-10GC

Dimension





Specification

| Model | MV-CA017-10GM | MV-CA017-10GC | |
|--------------------|--|--|--|
| Camera | | | |
| Sensor type | CMOS, global shutter | | |
| Sensor model | Sony® IMX432 | | |
| Pixel size | 9 μm × 9 μm | | |
| Sensor size | 1.1" | | |
| Resolution | 1608 × 1104 | | |
| Max. frame rate | 68.5 fps @1608 × 1104 | | |
| Dynamic range | 72.44 dB | | |
| SNR | 40 dB | | |
| Gain | 0 dB to 24 dB | | |
| Exposure time | UltraShort exposure mode: 1 μs to 5 μs | | |
| | Standard exposure mode: 6 µs to 10 sec | | |
| Exposure mode | Off/Once/Continuous exposure mode | | |
| Mono/color | Mono | Color | |
| Pixel format | Mono 8/10/10p/12/12p | Mono 8/10/12, Bayer RG 8/10/10p/12/12p, YUV422Packed, YUV422_YUYV_Packed, RGB 8, | |
| | | BGR 8 | |
| Binning | Supports 1 × 1, 1 × 2, 1 × 4, 2 × 1, 2 × 2, 2 × 4, 4 × 1, 4 × 2, 4 × 4 | | |
| Decimation | Supports 1 × 1, 1 × 2, 1 × 4, 2 × 1, 2 × 2, 2 × 4, 4 × 1, 4 × 2, 4 × 4 | | |
| Reverse image | Supports horizontal and vertical reverse image output | | |
| Electrical feature | | | |
| Data interface | Gigabit Ethernet, compatible with Fast Ethernet | | |
| Digital I/O | 6-pin Hirose connector provides power and I/O, including opto-isolated input × 1 (Line 0), opto- | | |
| | isolated output × 1 (Line 1), bi-directional non-isolated I/O × 1 (Line 2). | | |
| Power supply | 12 VDC, supports PoE | | |
| Power consumption | Typ. 4.2 W@12 VDC | Typ. 4.8 W@12 VDC | |
| Mechanical | | | |
| Lens mount | C-Mount C-Mount | | |
| Dimension | 29 mm × 44 mm × 59 mm (1.1" × 1.7" × 2.3") | | |
| Weight | Approx. 100 g (0.22 lb.) | | |
| Ingress protection | IP30 (under proper lens installation and wiring) | | |
| Temperature | Working temperature: 0 °C to 50 °C (32 °F to 122 °F) | | |
| | Storage temperature: -30 °C to 70 °C (-22 °F to 158 °F) | | |
| Humidity | 20% to 95% RH, non-condensing | | |
| General | | | |
| Client software | MVS or third-party software meeting with GigE Vision Protocol | | |
| Operating system | 32/64-bit Windows XP/7/10, 32/64-bit Linux and 64-bit MacOS | | |
| Compatibility | GigE Vision V2.0, GenlCam | | |
| Certification | CE, FCC, RoHS, KC | | |



Hangzhou Hikrobot Technology Co.,Ltd. No.399 Danfeng Road, Binjiang District, Hangzhou 310051, China. en.hlkrobotics.com

MaxxVision®

Sigmaringer Str. 121 70567 Stuttgart Tel.: 0711 997 996 3

Copyright Hikrobot
Hangzhou Hikrobot Technology Co., Ltd. All Rights Reserved. Hangzhou Hikrobot Technology does not tolerate any infringement.

content. The data herein is based on Hikrobot's internal evaluation. Actual data may vary depending on specific configuration and operating condition. The information herein is subject to change without notice All the content has been checked conscientiously. Nevertheless, Hikrobot shall not be liable to damages resulting from errors, inconsistencies or omissions.